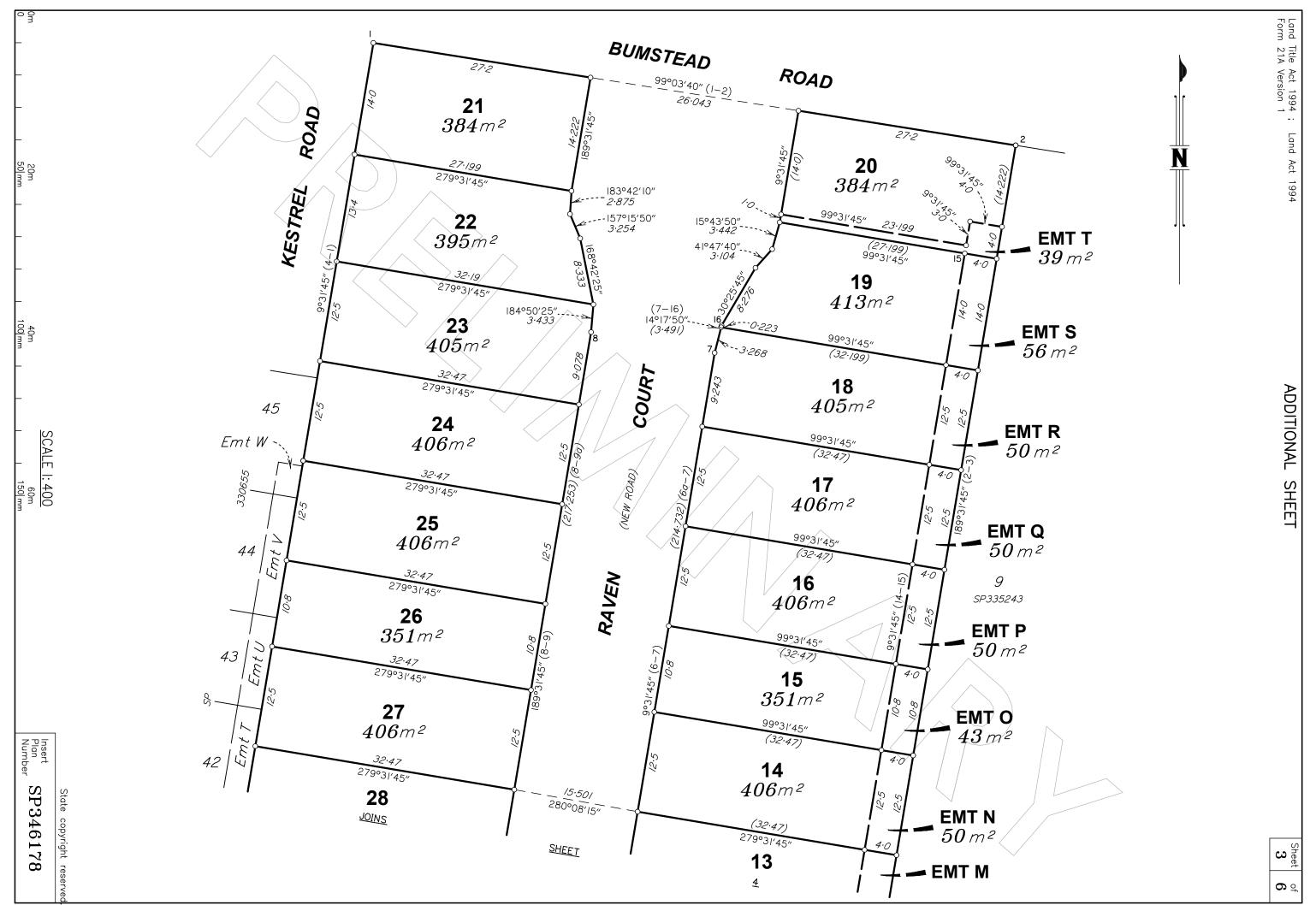
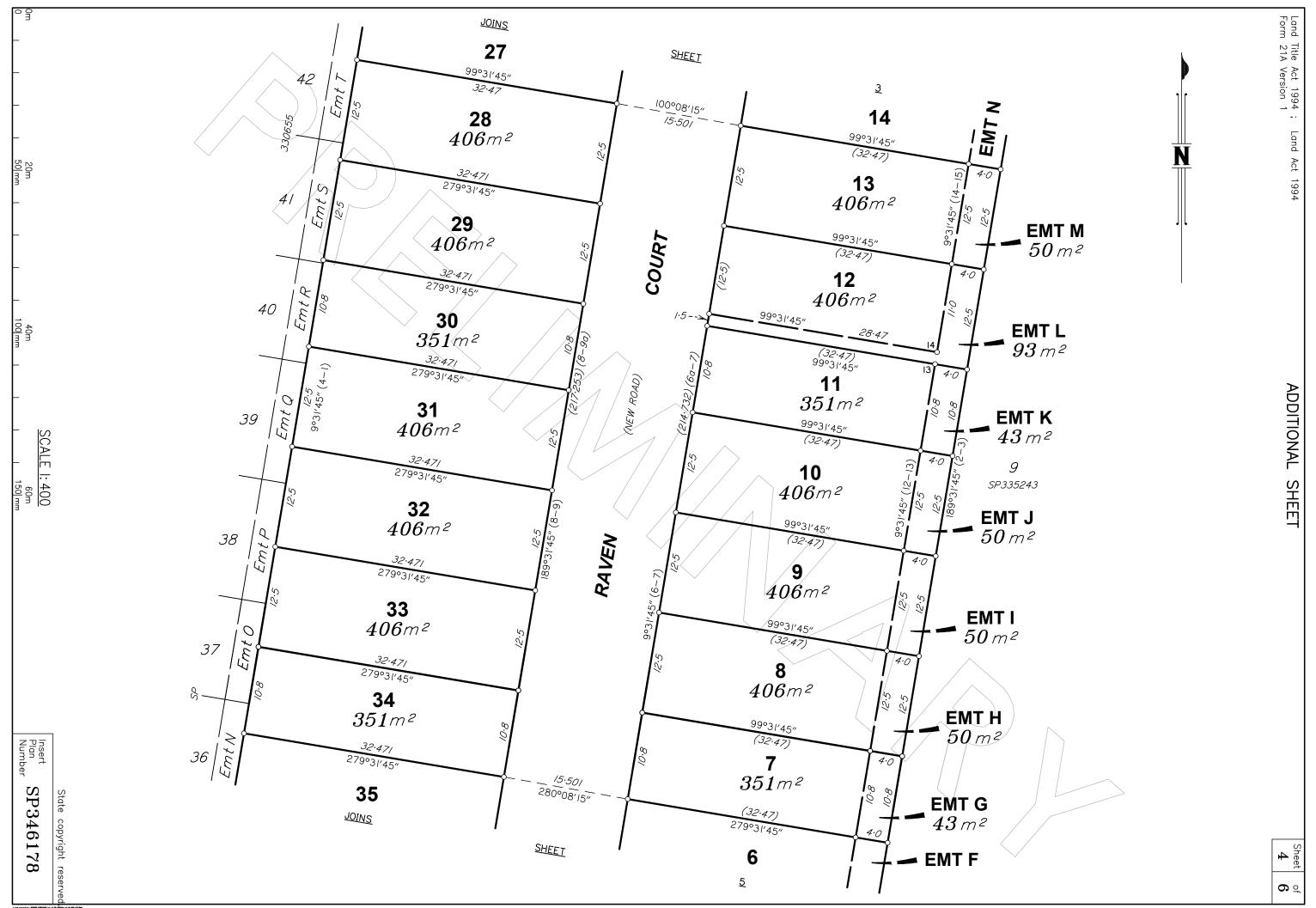
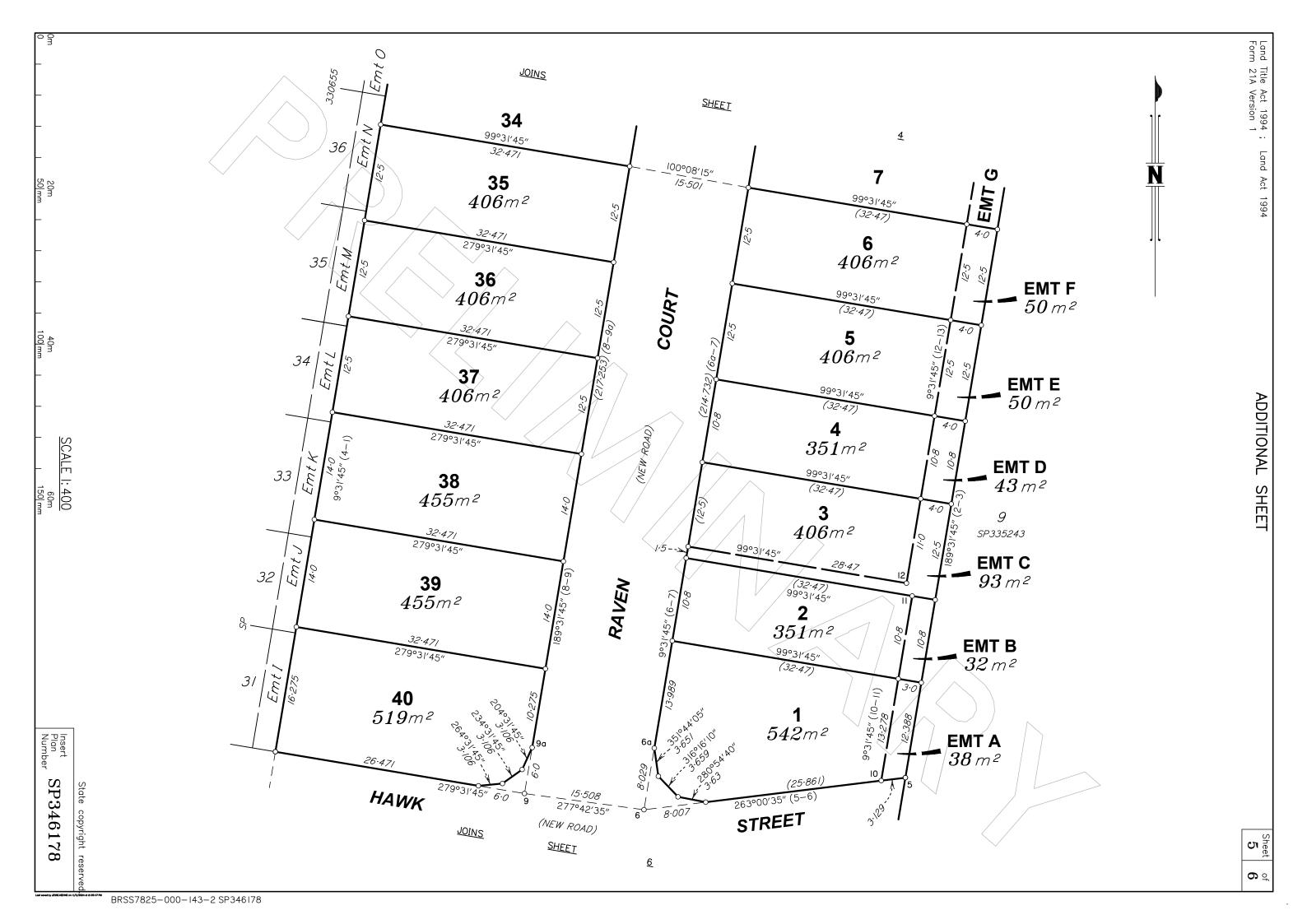
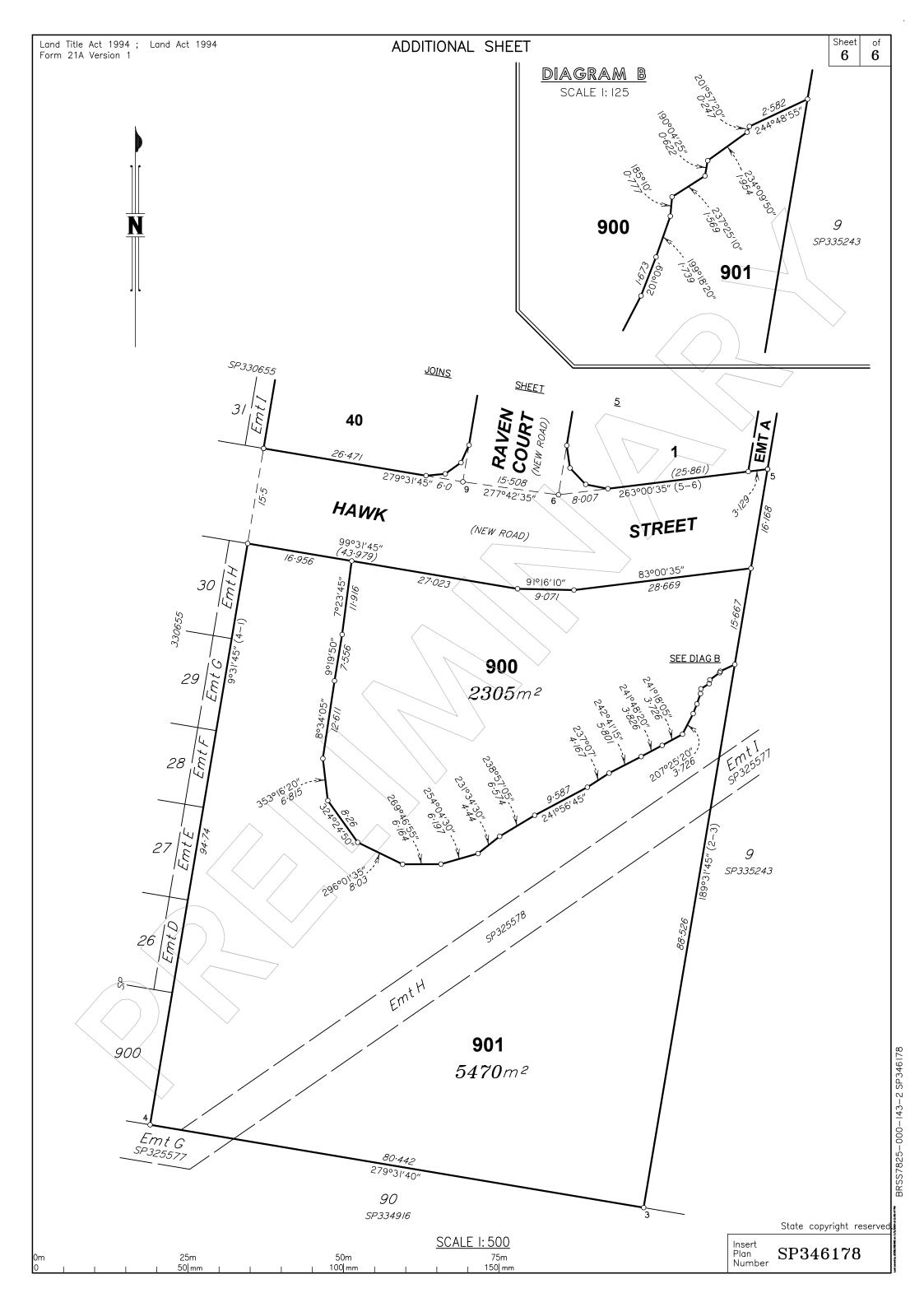
			WARNING : Folded or Information ma	Mutilated Plans Plans may be ay not be place	s will not b rolled. d in the ou	be accepted. $\begin{bmatrix} \frac{Sheet}{2} & \frac{\circ}{6} \end{bmatrix}$
(Dealing No.)			4. Lodged by	· ·		C
			(Include address, phone num	ber, email, reference, o	and Lodger Code	e) /\
l.	Exis	ting		Create	ed	
Title Reference		Description	New Lot	ts	Road	Secondary Interests
51296067		Lot 8 on SP335242	I-40, 900 d	& 901	New Rd	Emts A-R
		MORTGA	GE ALLOCATIONS			
Mortgage	L	ots Fully Encumbered		Lots Partially Er	ncumbered	7
721707906		I-40, 900 & 90I		_		
	Easer 721500003 (Emt	ment	EASEMENT ALLOCATION	Lots To Be End		
			VE ADVICE ALLOCATION			
	Administra 71037			Lots to be End 1—40, 900		
<u>Reinstatem</u>						
	· · · · · · · · · · · · · · · · · · ·			I (* of or *	certify that: As far as it is pr the building sho nto adjoining lots Tart of the build	mat Plans only. Factical to determine, no part own on this plan encroaches s or road; ding shown on this plan adjoining * lots and road
1-40, 90	00 & 901	Por 68V Orig		of or ** er	certify that: As far as it is pr the building sho nto adjoining lots Tart of the build	ractical to determine, no partown on this plan encroaches sor road; ding shown on this plan adjoining * lots and road or/Director* Date required Fees:
I-40, 90	00 & 901	Por 68V Orig		of errors of the control of the cont	certify that: As far as it is profession of the building shows the bui	ractical to determine, no par own on this plan encroaches s or road; ding shown on this plan adjoining *lots and road or/Director* Date required Fees:
1-40, 9	00 & 901		5. Passed & Endorsed: By: LandPartner	of errors of the control of the cont	certify that: As far as it is profession of the building shows the bui	ractical to determine, no par own on this plan encroaches s or road; ding shown on this plan adjoining * lots and road or/Director* Date required Fees: it \$ \$ \$ \$









AVIARY RIDGE

Discover the perfect blend of modern living and strategic investment at Aviary Ridge.

The epitome of modern living at Aviary Ridge, a premier residential development ideally located in Brisbane's Park Ridge. With a limited offering of 40 lots, this exclusive estate is designed for owner occupier family living, and astute investor buyers seeking a blend of high-quality living and lucrative rental demand.





Top education for growing families

Experience the perfect blend of education and healthcare at Aviary Ridge.

Education & Healthcare

Surrounded by top-tier schools, this family-friendly neighbourhood ensures a nurturing environment for children, making it an ideal choice for families.

- St Francis College (2 mins)
- Marsden State High School (6 mins)
- Crestmead State School (4 mins)
- Marsden State School (7 mins)

Set to open in January 2025 is a new primary school located at 450 Park Ridge Road. With a budget of \$80.3 million, the school is now under construction and will feature state of the art facilities.

The neighbourhood is ideal for growing families, boasting two childcare facilities nearby – Edge Early Learning Crestmead and Crestmead Early Education Centre.

All of life's essentials are on the estate's doorstep, with seven medical facilities located within just a 10-minute drive, including Crestmead Medical Centre. Logan Hospital is only 15 minutes away providing residents with easy access to quality medical services. The hospital is currently undergoing a \$460 million expansion to increase its capacity in line with the Logan region's rapid population growth.



Parks and recreation, right in your backyard

Surrounded by nearby parks and recreational spaces, Aviary Ridge is ideal for families of all ages and lifestyles.

Parks & Recreation

With this new estate so close in proximity to the popular Crestmead Park, enjoying all that this vast play space has to offer will be easy with the following amenities within walking distance from your front door.

- Walking tracks
- Children's playground
- Basketball court
- Skate park
- Dog park
- · Community garden
- Crestmead PCYC



Crestmead Park Playground

A hub for transport and employment

The City of Logan is fast growing into a powerhouse region, backed by significant investment by the Queensland Government across infrastructure, health and education.

Transport & Employment

Aviary Ridge offers a rare opportunity to invest in one of the regions strongest growth corridors as property values here continue to rise.

The estate is strategically positioned nearby both the Crestmead Industrial Park as well as the Crestmead Logistics Estate which is now under construction and will deliver up to 6,000 new jobs for residents of the region upon completion. This new industrial estate will be one of the largest in Queensland, offering 650,000sqm of warehousing, business, logistics and manufacturing space.

Shops, schools and major shopping centres are easy to access via the nearby M1 and M3.

Residents can also look forward to the PRC, a future transport link that will further connect development in the wider Park Ridge area to nearby centres like Browns Plains and Logan Central, allowing faster access to the Logan and Gateway Motorways.



Vibrant shopping and entertainment, close to home

Convenience and retail therapy abound with a host of retail precincts nearby.

Entertainment & Shopping

Residents will be well catered for with the Crestmead Shopping Centre, Kensington Fair, Logan Central Plaza, Marsden on Fifth and Home Co. Marsden just a short distance away.

The nearby Logan Hyperdome Shopping Centre boasts over 220 retailers and is Logan's ultimate shopping, restaurant, dining, and family fun experience. With a cinema and regular family events, it's the perfect weekend fun for the entire family! The all-new Logan Reserve Neighbourhood Shopping Centre is currently under construction and set to open early 2024.

The 4000sqm shopping centre will feature a Woolworths supermarket and 15 specialty stores, including an alfresco dining precinct. The development is expected to create significant employment opportunities including 140 retail jobs on completion.



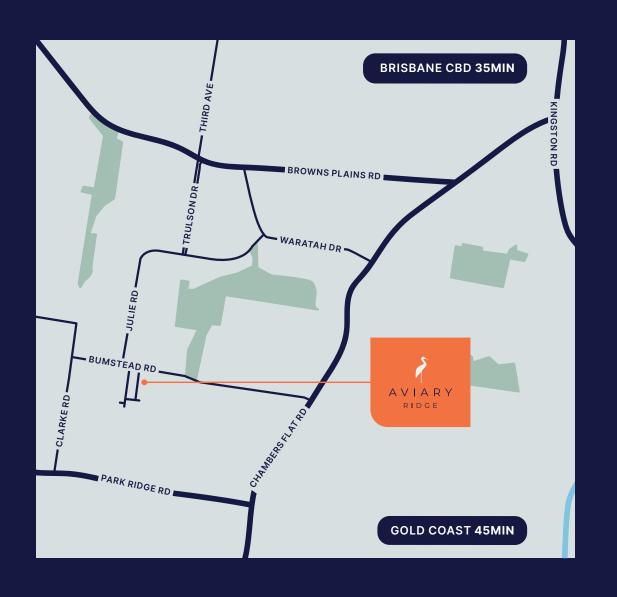


Aviary Ridge Master Plan

Your Future Home Awaits! Aviary Ridge is a boutique community consisting of 40 pristine residential lots on Bumstead Road, Park Ridge. With blocks ranging from 350m² to 525m², and all with minimum frontage of 10.8m, Aviary Ridge provides a range of blocks and homes to suit every buyer and budget.



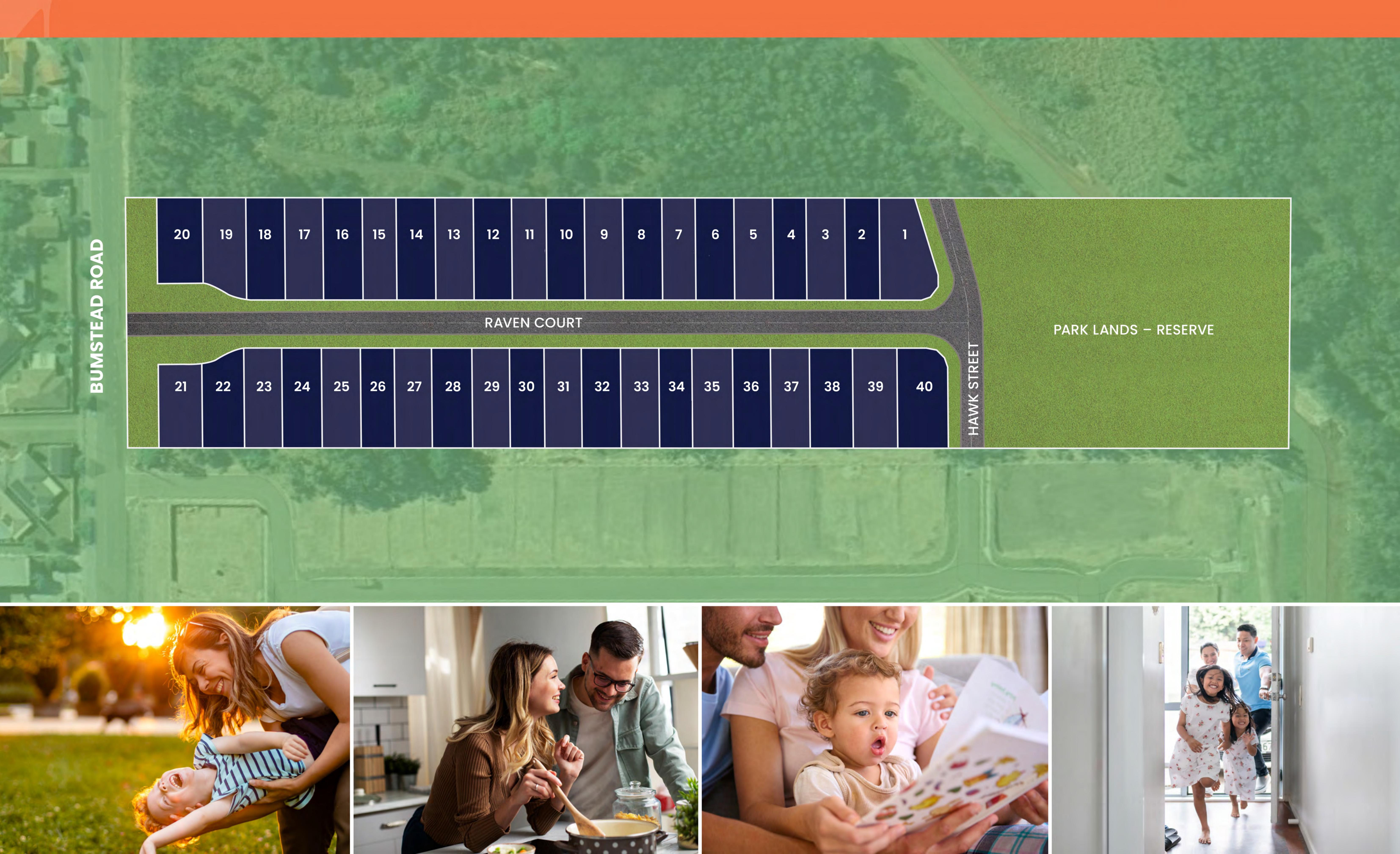






Master Plan









MPM Property – Pimpama 102 Pimpama Jacobs Well Road PIMPAMA QLD 4209

> Phone: (07) 5529 5103 Fax: (07) 5514 5500

Email: admin@mpmproperty.com.au **Web:** www.mpmproperty.com.au

August 2024

APPRAISAL OF RENTAL VALUE

"Aviary Ridge"

PARK RIDGE 4125

As the market leader in property management services for investors, MPM Property are proud to offer you a rental appraisal in this premium residential estate.

Key design features of your new Choice Homes Property:

- 4 Bedrooms
- Main Bathroom + Ensuite
- Double Lock Up Remote Garage
- Brand New Single Storey Home

- Tiled Air-conditioned Living + Dining
- Separate Carpeted Living Area
- Covered Outdoor Entertaining Area

Our team would be delighted to manage your investment and work to ensure your property is achieving the best possible rental price and maximising your return on investment. We believe that you could expect to achieve \$760.00-\$780.00 per week.

As a client of MPM Property we want to ensure you are kept fully updated with the market. Prior to the completion of your investment property (approximately 12 - 14 weeks), we would be happy to provide you with a current update.

If you have any questions we are happy to assist you. Please contact us on 07 5529 5103 or email clientmanager@mpmproperty.com.au. We look forward to speaking with you again soon.

Regards,

Glynn Catherall MPM Property